

Knowledgebase > OwlMed and Canvas > OwlMed: M4 Lottery Filters

# **OwlMed: M4 Lottery Filters**

Christine Clevenger - 2025-02-10 - OwlMed and Canvas

## **M4 Lottery Filter Instructions**

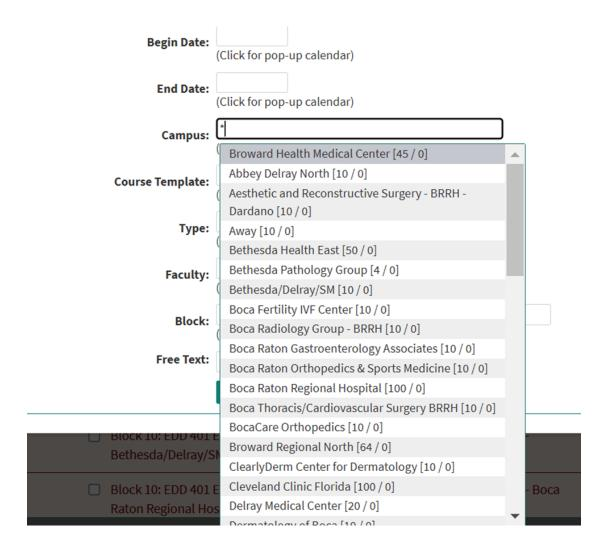
The M4 Lottery is a complex process that includes over **2,000** rotation options in total. Filters can be a useful tool to help guide your rankings.

#### **KEY POINTS:**

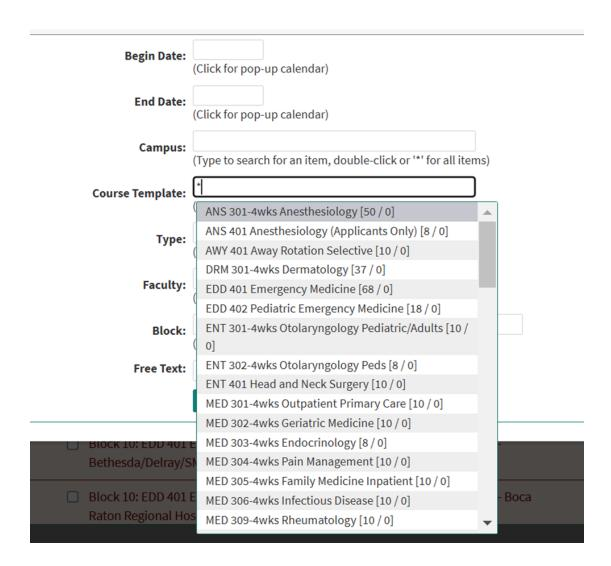
- Allow 5-10 seconds for a filter to load prior to selecting a second filter.
- You may layer filters, but remember filters are "sticky" and must be reset if you are changing parameters.
- You may filter by the following (screenshots to follow):
  - 1. Campus (wait 5-10 seconds) = available locations
  - 2. Course Template (wait 5-10 seconds) = available Course #s
  - 3. Faculty (wait 5-10 seconds) = Primary Physician or contact
  - 4. Block (wait 5-10 seconds) = 4 week blocks during Lottery 3 or 2 week blocks during Lottery 4
  - 5. Free Text = type in key words. Quotation marks can be useful.

#### **Example Filters:**

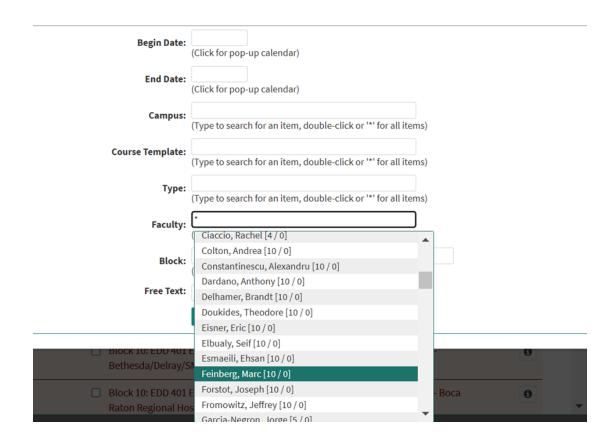
#### 1) CAMPUS FILTER



## 2) COURSE/ROTATION FILTER



## 3) FACULTY/PHYSICIAN FILTER



## 4) BLOCK FILTER

